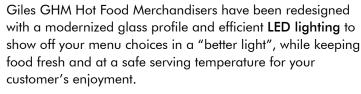


# **Heated Merchandiser**

**GHM-LED Series** 



GHM hot cases come standard with simple and reliable heat control knobs for each food well, which provide ultimate flexibility when regulating upper ceramic heating and lower Calrod® heating for a variety of foods. In addition, pneumatic opening of the front glass for easy cleaning makes the GHM extremely operator-friendly.

Giles GHM Hot Food Merchandisers offer 3, 4, 5 and 7-well models in full-serve & self-serve options. Full-serve models may also be combined with 2-ft self-serve sections at either end.





### **Design Features**

- Independent top and bottom heat control for each food well.
- Our innovative LED lighting system provides 2500K warm light that is bright, efficient & reliable.
- Accommodates 2-1/2" to 4" deep pans. Each food well can hold (1) full size pan + (1) 1/3 size pan.
- Full-serve & self-serve configurations or a combination of both.
- All stainless steel construction.


- Mirror-tint side glass & rear sliding doors for an elegant appearance.
- Fold-down cutting board / work surface.
- Manufactured and assembled in the USA.



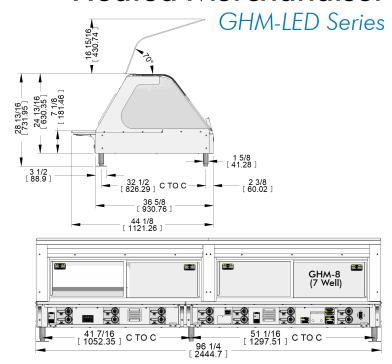


Standard Items Provided *Note: Service pans & pan grates not provided					
Pan Dividers / Supports	The appropriate number of pan supports will be provided based on the GHM model that is ordered.				
Adjustable Legs	4" adjustable legs are provided as an option.				
Cutting Board	Folding cutting board / work surface made from NSF grade, durable HDPE plastic.				
Power Cord Fitting	Strain relief fitting for electrical connection.				
Sneeze Guard	Glass sneeze guard for self-service models only.				

#### **GILES Food Service Equipment**



# **Heated Merchandiser**



### **Specifications**

\*Specifications and/or product design are subject to change without notice. Such revisions do not entitle the buyer to corresponding changes, improvements, additions or replacements for previously purchased equipment.

Dimensions:						
Model	Length	Depth	Height			
GHM-8	96-1/4"	44-1/8"	28-13/16"			
	[2445 mm]	[1121 mm]	[732 mm]			
GHM-6	70-5/16"	44-1/8"	28-13/16"			
	[1786 mm]	[1121 mm]	[732 mm]			
GHM-5	57-3/8"	44-1/8"	28-13/16"			
	[1449 mm]	[1121 mm]	[732 mm]			
GHM-4	44-7/16"	44-1/8"	28-13/16"			
	[1124 mm]	[1121 mm]	[732 mm]			

Electrical Specifications: *Note: Field wiring required!						
Model	Voltage	Hz	Ph	kW	Amps	
GHM-8	208/240	60	1	6.6 - 7.6	31.5	
GHM-6	208/240	60	1	4.7 - 5.4	22.4	
GHM-5	208/240	60	1	3.7 - 4.3	17.6	
GHM-4	208/240	60	1	2.7 - 3.2	13.0	

Shippin	Shipping Specifications:							
Model	Crated Wt	Crated Dimensions	Cube		Model	Crated Wt	Crated Dimensions	Cube
GHM-8	734 lb [333 kg]	108"[W] x 45"[D] x 44"[H] [2743 mm x 1143 mm x 1118 mm]	124 cu ft (3.5 cu m)		GHM-5	525 lb [238 kg]	65"W x 45"L x 44"H [1651 mm x 1143 mm x 1118 mm]	74 cu ft (2.1 cu m)
GHM-6	625 lb [283 kg]	98"W x 45"L x 44"H [2489 mm x 1143 mm x 1118 mm]	112 cu ft (3.2 cu m)		GHM-4	372 lb [169 kg]	50"W x 45"L x 44"H [1270 mm x 1143 mm x 1118 mm]	57 cu ft (1.6 cu m)

## How to Specify

Build Base Part Number with Options: XXXXX - X X - X L

Base Item No	Description	Voltage	Hz	Ph
buse HeIII 140	Description	vollage	114	
72057	GHM-4C	208/240	60	1
72059	GHM-5C	208/240	60	1
72063	GHM-6C	208/240	60	1
72065	GHM-8C	208/240	60	1

Style	Description
0	Full Operator Serve
1	2-ft Customer Self-Serve, Right End (GHM-5, 6, & 8 only)
2	2-ft Customer Self-Serve, Left End (GHM-5, 6, & 8 only)
3	Full Customer Self-Service (GHM-4 & 5 only)

Glass	Description	Style	
1	Mirror-Tint (Side Glass & Service Doors)	1	Ut Sty As

Style	Description
1	Utensil Holder Style Cutting Board Assembly

2 Select Optional Accessories & Quantities:

Qty	Description	Part No.
	Full-size Pan, 2-1/2" Deep	76024
	Full-size Pan, 4" Deep	76175
	1/2-size Pan, 2-1/2" Deep	76185
	1/2-size Pan, 4" Deep	76186
	1/3-size Pan, 2-1/2" Deep	76188
	1/3-size Pan, 4" Deep	76189